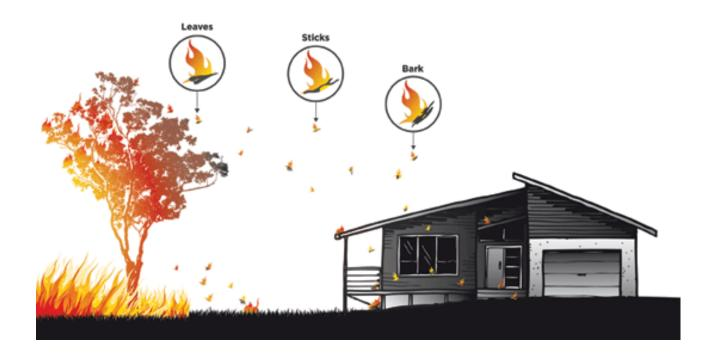


FIREWISE USA®

Residents reducing wildfire risks



Nevada County Firewise Coalition: Home Hardening Prioritites & Resources



- DURING A WILDFIRE, homes can be threatened by
 - 1. wind-blown embers
 - 2. radiant heat
 - 3. direct flame contact
- In wildfire events, 60-90% of home loss is due to embers

EMBERS ARE THE ENEMY

Nevada County Firewise Coalition: Home Hardening Prioritites & Resources



HOME HARDENING: DO THESE 1ST

Enclose Eaves

Vent Screens Multipane Windows

Research Source

FLYING EMBERS CAN DESTROY HOMES Nevada County Firewise Coalition: Home Hardening Prioritites & Resources



PRIORITIES

Roof:

1.

Class A, B, or C, depending on Fire Hazard Severity Zone.

2. Gutters:

Resist accumulation of debris, usually through use of cover devices. Vinyl and metal gutters are both okay.

3. Vents:

Corrosion-resistant metal mesh, not less than 1/16 inch. Under-eave vents not allowed unless accepted by the Office of the State Fire Marshal as resisting the entry of embers and flame.

4. Siding:

Noncombustible and ignition-resistant materials okay. Combustible siding products must pass a fire-resistance test.

5. Windows:

Dual-pane with at least one pane tempered glass. Any frame material is okay.

6. Decking:

Noncombustible okay. Combustible products must pass a test that evaluates heat release rate. Restrictions on siding products will apply if the decking product has a Class C flame spread index



HARDEN YOUR HOME RESOURCES









5





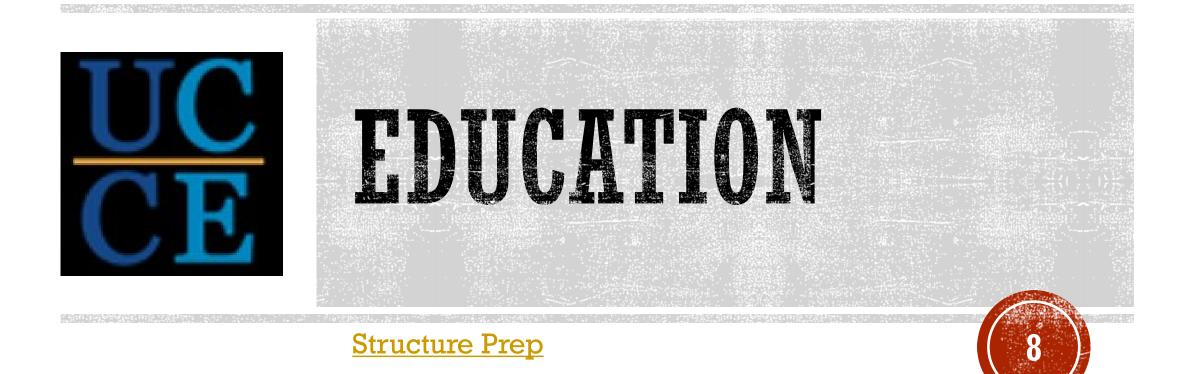










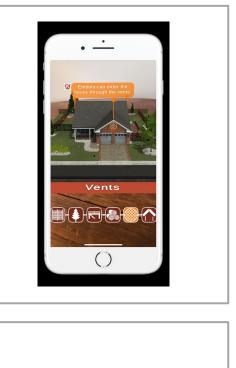




HOME TOUR APP

- Want a quick and easy way to check if you're wildfire ready?
- Take the survey and explore your preparedness as you navigate your way around our virtual home.
- Get instant ideas to take your to-do list to the next level so you can plan ahead before the embers fly.

Home Hardening App



DEADY













